

LTER NETWORK COMMUNICATIONS OFFICE Marty Downs, Deputy Director

Major 2018-2019 Activities

Special Activities

- All Scientists' Meeting
- Decadal Review
- LTER Road Trip/#LTERLove Campaign

Ongoing Activities

- Synthesis Working Groups
- Synthesis Webinars
- Newsletters
- Web Site
- Social Media
- Committee Support



Synthesis

Six synthesis groups funded in 2016 and 2017

- October updates available on LTER YouTube Channel
- YouTube>>US LTER>>Synthesis Working Groups Playlist

What worked:

- Broad call for ideas
- Rigorous review and feedback
- Substantial budgets
- Opportunities to consolidate learning
- Multiple meetings over 2-3 years

Process improvements:

- Earlier and more vigorous outreach
- Better process road map for leaders new to synthesis
- Data analysis and management support
- Clearer expectations regarding data archiving

All Scientists' Meeting

592 Participants

- 501 on site; 91 off-site
- 225 fully funded
- 15 REUs
- 3 committee-funded

81 Workshops


 Brief reports and follow-up activities at: https://lternet.edu/all-scientists-meeting-2019-results/

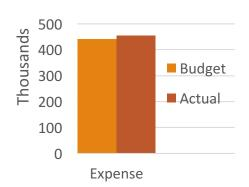


6 Plenaries

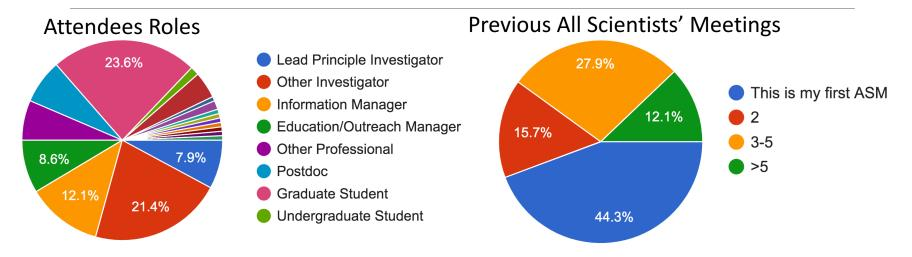
Budgeted cost: \$442,412

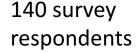
Actual cost: \$454,387

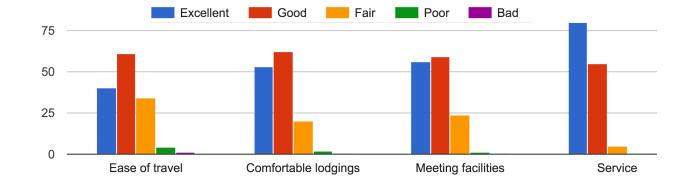




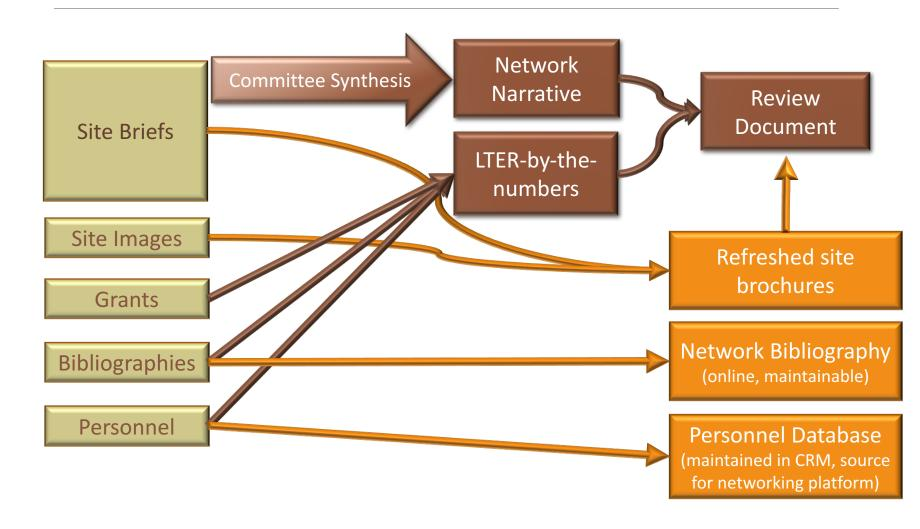
Survey








Decadal Review Plan





Crossite papers

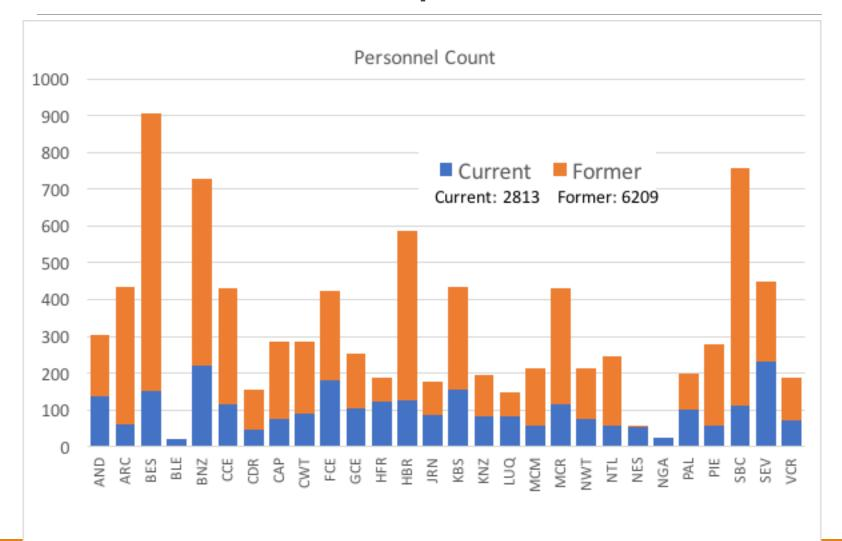
	AND	ARC	BES	BNZ	CAP	CCE	CDR	CWT	FCE	GCE	HBR	HFR	JRN	KBS	KNZ	LUQ	мсм	MCR	NTL	NWT	PAL	PIE	SBC	SEV	SGS	VCR	
AND																										IA.	ND
ARC	12																									A	RC
BES	7	2																								В	ES
BNZ	19	28	5																							BI	NZ
CAP	6	0	48	2																						C/	AP
CCE	2	1	1	1	0																					C	CE
CDR	14	11	12	8	8	0																				CI	DR
CWT	37	9	3	5	6	1	4																			cv	
FCE	4	1	13	4	19	0	6	6																			CE
GCE	3	6	1	1	0	1	6	0	3																		CE
HBR	18	3	14	8	1	1	5	21	5	2																HE	
HFR	17	8	4	5	2	1	6	8	0	1	42																FR
JRN	8	4	3	7	3	10	7	3	1	4	4	1															RN
KBS	17	17	2	11	5	0	17	14	2	7	5	4	2	25													BS
KNZ	33	23	1	6	5	1	43	22	7	7	4	7	17	35	0.4												NZ
LUQ	18	8	2	6	4	2	3	14	3	1	3	11	3	18	21	2										LU	
MCM	2	3	0	0	0	0	0	2	3	0	2	3	2	0	0	0	1									MO	ICR
NTL	13	4	1	6	3	2	0	0	1	2	5	6	5	6	7	3	1	4									ITL
NWT	16	14	0	4	2	0	19	12	2	7	8	7	3	16	22	5	4	0	5								WT
PAL	3	1	0	3	0	8	0	1	0	1	1	4	1	1	3	0	5	1	2	4							AL
PIE	7	9	12	1	12	2	2	4	11	8	5	4	2	6	6	6	1	0	2	1	0						IE
SBC	5	4	1	2	0	6	0	1	3	3	2	3	3	2	4	4	2	12	5	0	1	3					BC
SEV	20	15	12	12	11	10	25	9	1	8	8	8	49	21	56	7	6	1	9	21	2	6	4				EV
SGS	0	0	0	0	0	0	3	1	0	0	2	3	2	2	9	3	0	0	1	3	0	0	1	1			GS
VCR	10	2	0	1	1	1	0	3	3	5	2	2	2	1	1	1	2	1	3	1	2	25	3	6	0	V	CR
	AND	ARC	BES	BNZ	CAP	CCE	CDR	cwt	FCE	GCE	HBR	HFR	JRN	KBS	KNZ	LUQ	мсм	MCR	NTL	NWT	PAL	PIE	SBC	SEV	SGS	VCR	

All reported papers are now available at the Network Zotero Library

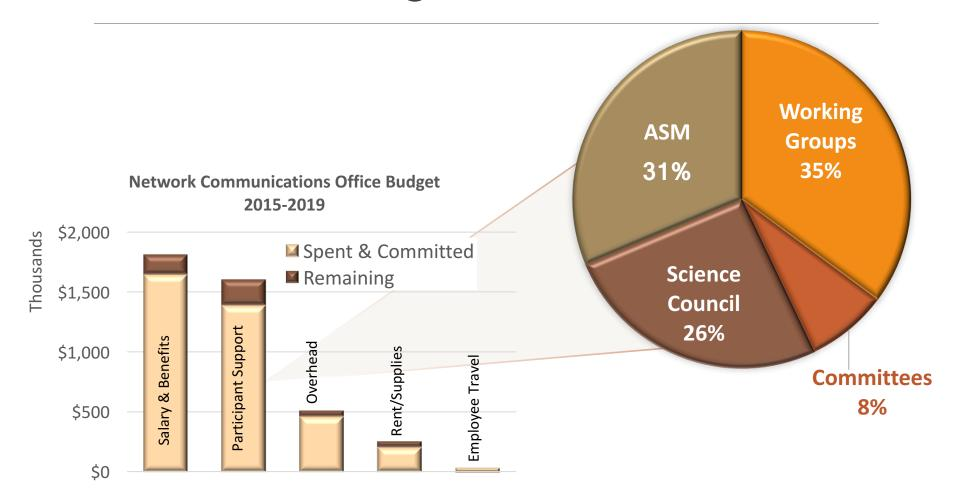
(https://www.zotero.org/groups/2055673/lter_network/items)



LTER Network People



2015-2019 Budget



#LTERLove

